

Marine pollution and environmental Issues in the Gulf of Thailand

2024 SEAFDEC Training Program (2024-05-13)

A.R. Chittenden

International Education Office, Hokkaido University


archi@fish.hokudai.ac.jp

What is Pollution?

Environmental pollution, is the addition of any substance (solid, liquid, or gas) or any form of energy (such as heat, sound, or radioactivity) into the environment at a rate faster than it can be dispersed, diluted, decomposed, recycled, or stored in some harmless form.

Marine Pollution, is the addition of any substance or any form of energy into the MARINE environment at a rate faster than...

*~80% of marine pollution comes **from land-based sources***



Where does pollution come from?

Although environmental pollution can be caused by natural events such as forest fires or active volcanoes, pollution generally implies that the contaminants have an **anthropogenic** source - that is, created by human activities

*pollution can be visible and
it can be invisible*



Major categories of pollution

1. **Air** Pollution
2. **Land** Pollution
3. **Light** Pollution
4. **Noise** Pollution
5. **Thermal** Pollution
6. **Visual** Pollution
7. **Water** Pollution

Air



http://www.visiontimes.com/uploads/2015/01/Benxi_Steel_Industries.jpg

Land



<https://pixfeeds.com/images/18/469117/1200-597647534-land-pollution.jpg>

Light




<http://penguinsix.com/wp-content/uploads/2012/04/lightpollute.png>

Noise



<https://www.citypassguide.com/media/slideshow/noise-pollution-1.jpg>

Thermal



http://www.eurosense.com/documents/graphics/images/your-application/water-management/hot_water_distribution_maasvlakte_eurosense_b.jpg

Visual



<https://understandingpollution.files.wordpress.com/2014/12/visual-pollution-2.jpg>

Water




<http://cdn.yourarticlelibrary.com/wp-content/uploads/2013/12/b957.jpg>

The Marine Environment

- The Ocean
- Estuaries

An **estuary** is an area where a freshwater river or stream meets the ocean. In estuaries, the salty ocean mixes with a freshwater river, resulting in **brackish water**. Brackish water is somewhat salty, but not as salty as the ocean.





How many different categories of marine pollution can you identify?

Major sources of marine pollution

- Nutrients
- Marine Debris
- Oil & Related Chemicals
- Metals
- Pesticides and Industrial Organic Chemicals
- Emerging concerns
- Bioaccumulation & Biomagnification
- Climate Change & Ocean Acidification
- Biological Pollution

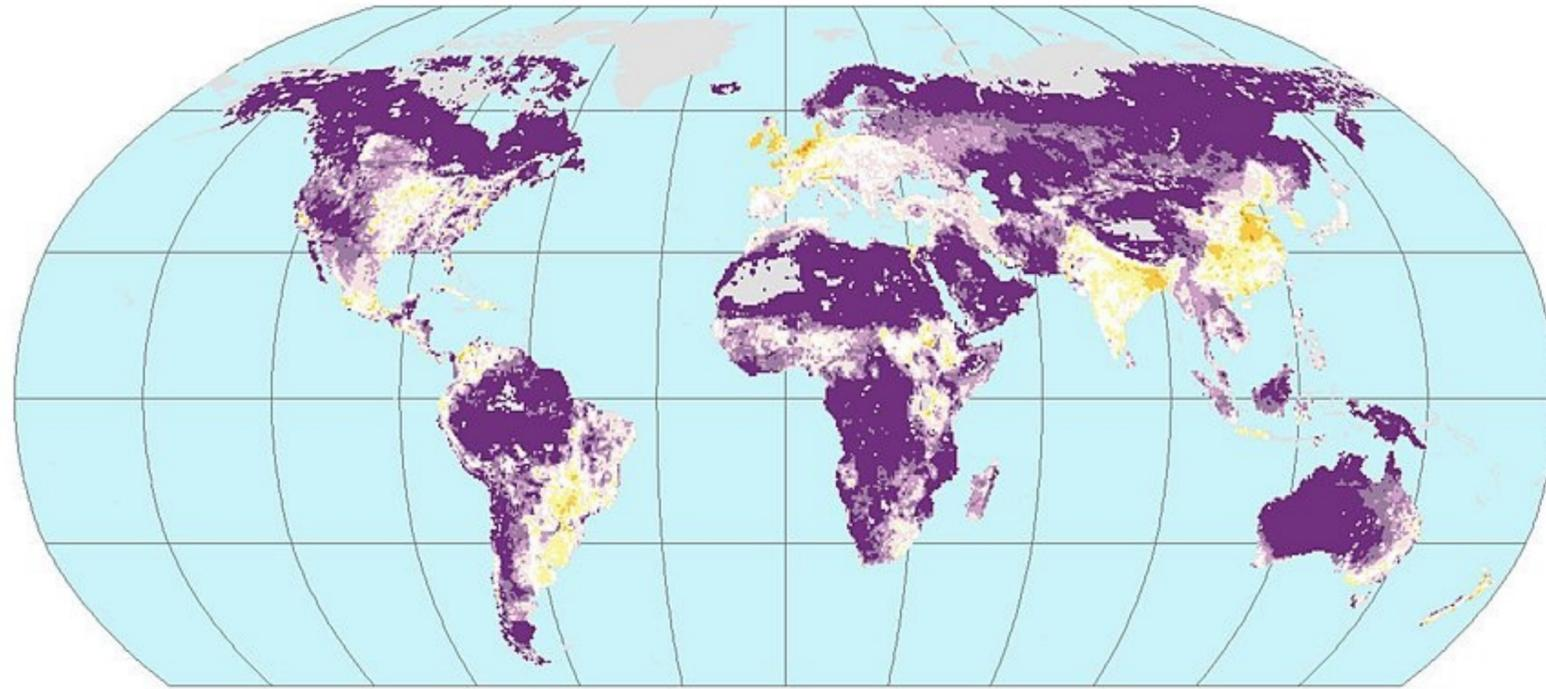


<https://www.greenpeace.org/international/story/44923/oil-is-leaking-all-over-the-world/>

https://1.bp.blogspot.com/-_FDct7fdcfM/VsMKIsbumZI/AAAAAAAAAK4/iBIQt1xQVWU/s1600/ocean%2Bpollution.jpg

Global Nitrogen Fertilizer Application

Global Fertilizer and Manure, Version 1



Robinson Projection

Amount of nitrogen fertilizer applied averaged over all crops within the 0.5 deg grid cell. Grid cell values are expressed in kilograms per hectare (kg/ha) ranging from 0 to 370. The data values were computed by fusing global maps of harvested areas for 175 crops with national information on fertilizer use for each crop.

Kg/ha of Nitrogen Fertilizer applied per grid cell:



Publication Date: 1/24/2011

Center for International Earth Science Information Network
EARTH INSTITUTE | COLUMBIA UNIVERSITY

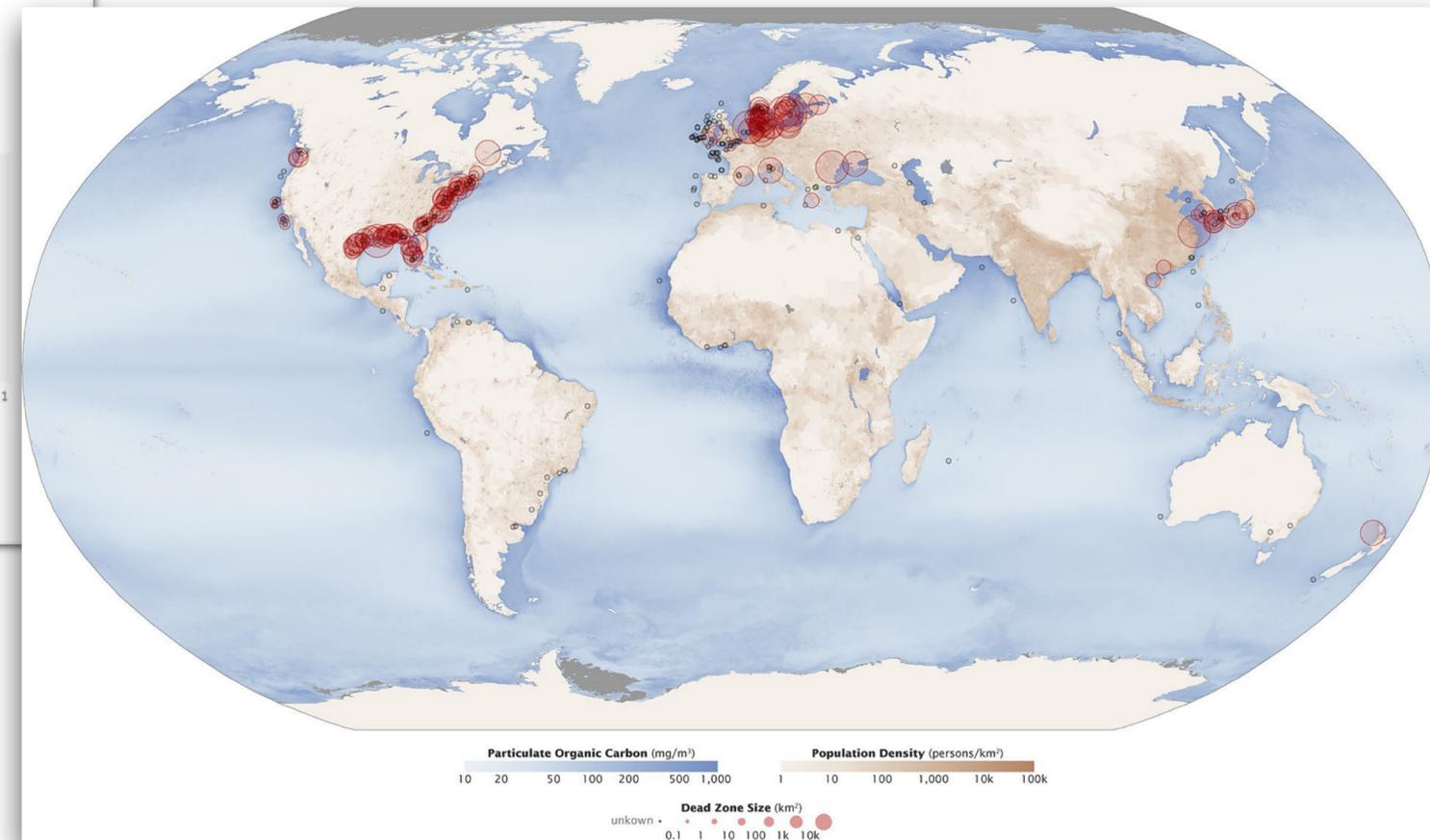
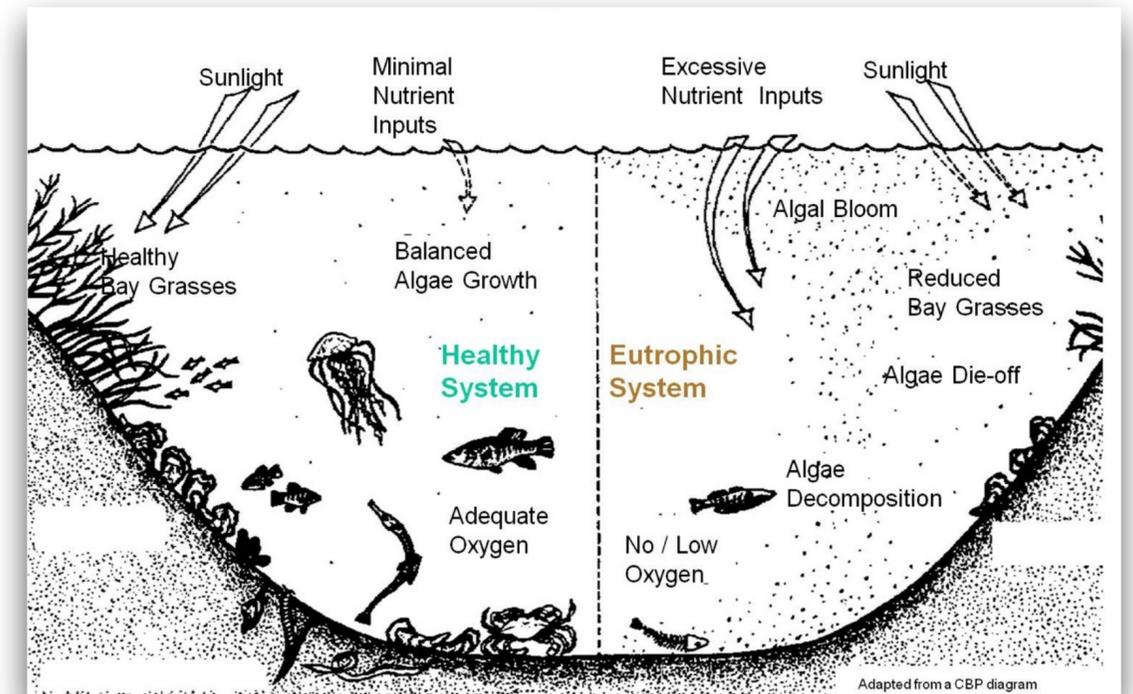


Copyright 2011. The Trustees of Columbia University in the City of New York.
Source: Potter, P., and N. Ramankutty, et al. (2010). Global Fertilizer Application and Manure Production.
Data distributed by the NASA Socioeconomic Data and Applications Center (SEDAC): <http://sedac.ciesin.columbia.edu/data/collection/fertilizer-and-manure>



This document is licensed under a Creative Commons 3.0 Attribution License
<http://creativecommons.org/licenses/by/3.0/>

<http://sedac.ciesin.columbia.edu/downloads/maps/ferman-v1/ferman-v1-nitrogen-fertilizer-application/nitrogen-fertilizer-global.jpg>



https://gulfeenvironmentnews.files.wordpress.com/2014/10/aquatic_dead_zones.jpg

NUTRIENT



<https://www.dailypioneer.com/2019/trending-news/scientists-track-indian-ocean-s-missing-plastic-waste.html>

MARINE DEBRIS



<https://oxfamblogs.org/fp2p/wp-content/uploads/2014/06/BP-oil-spill.jpg>




<https://fortunedotcom.files.wordpress.com/2015/01/ap10060312648.jpg?quality=80>



<http://www.gannett-cdn.com/-mm-/a1059ca0bfe0aeb953c0a2a7e5690c5ed92b30f9/c=0-132-4746-2813&r=x1683&c=3200x1680/local/-/media/2015/05/21/USATODAY/USATODAY/635678380139028553-AP-California-Oil-Spill.3.jpg>

OIL & RELATED CHEMICALS

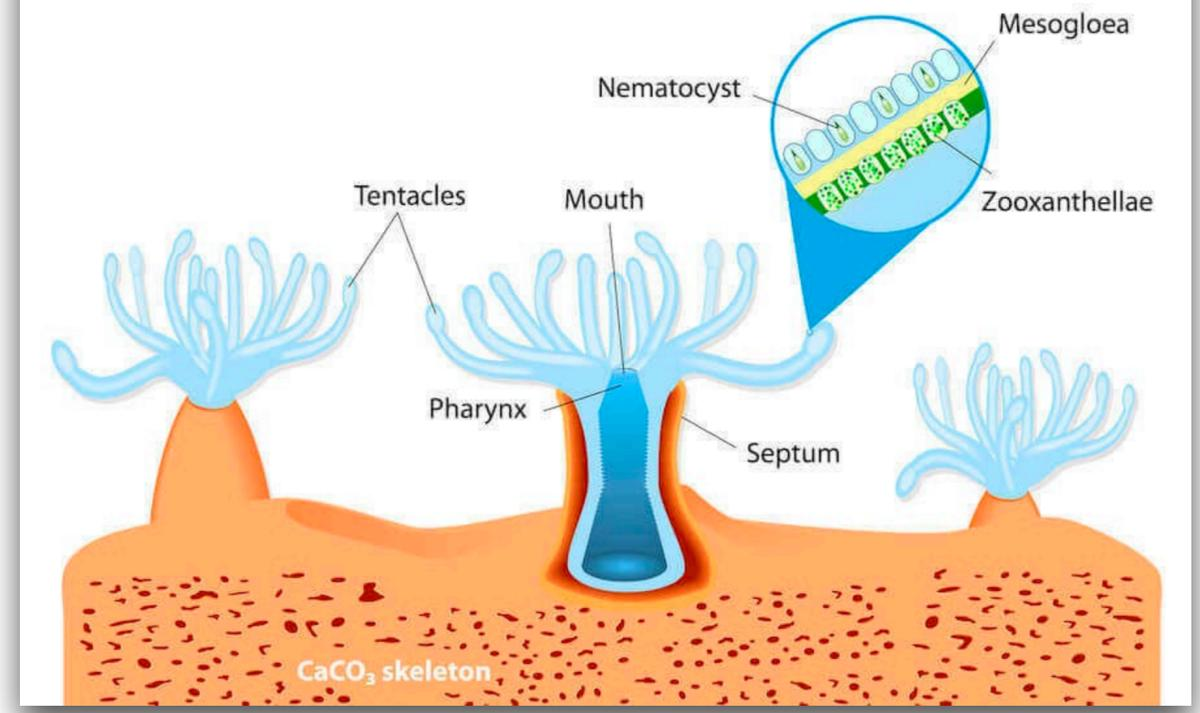
In the U.S., Power Plants Emit:



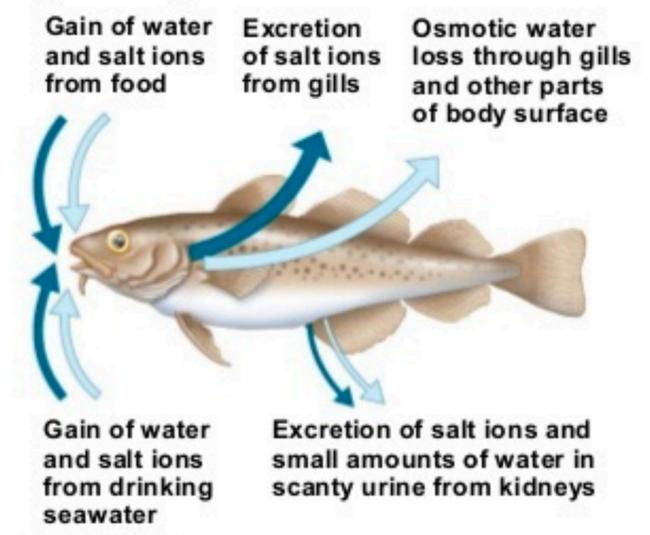
http://crooksandliars.com/files/imagecache/node_primary/primary_image/16/03/epa_power_plants.png

(HEAVY) METALS

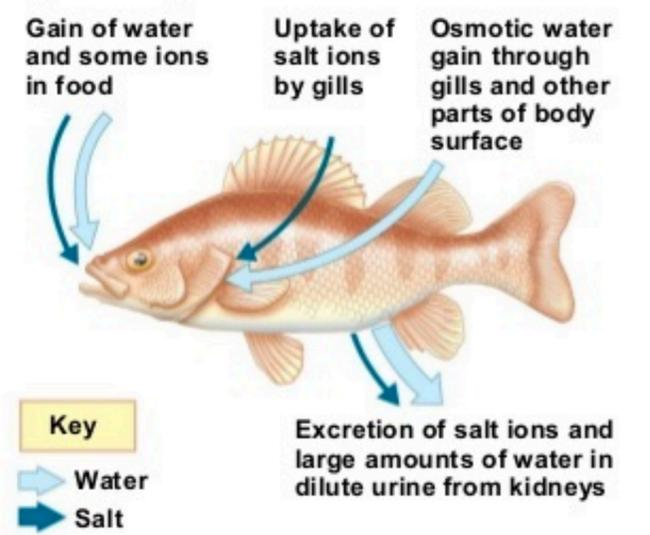
CORAL ANATOMY



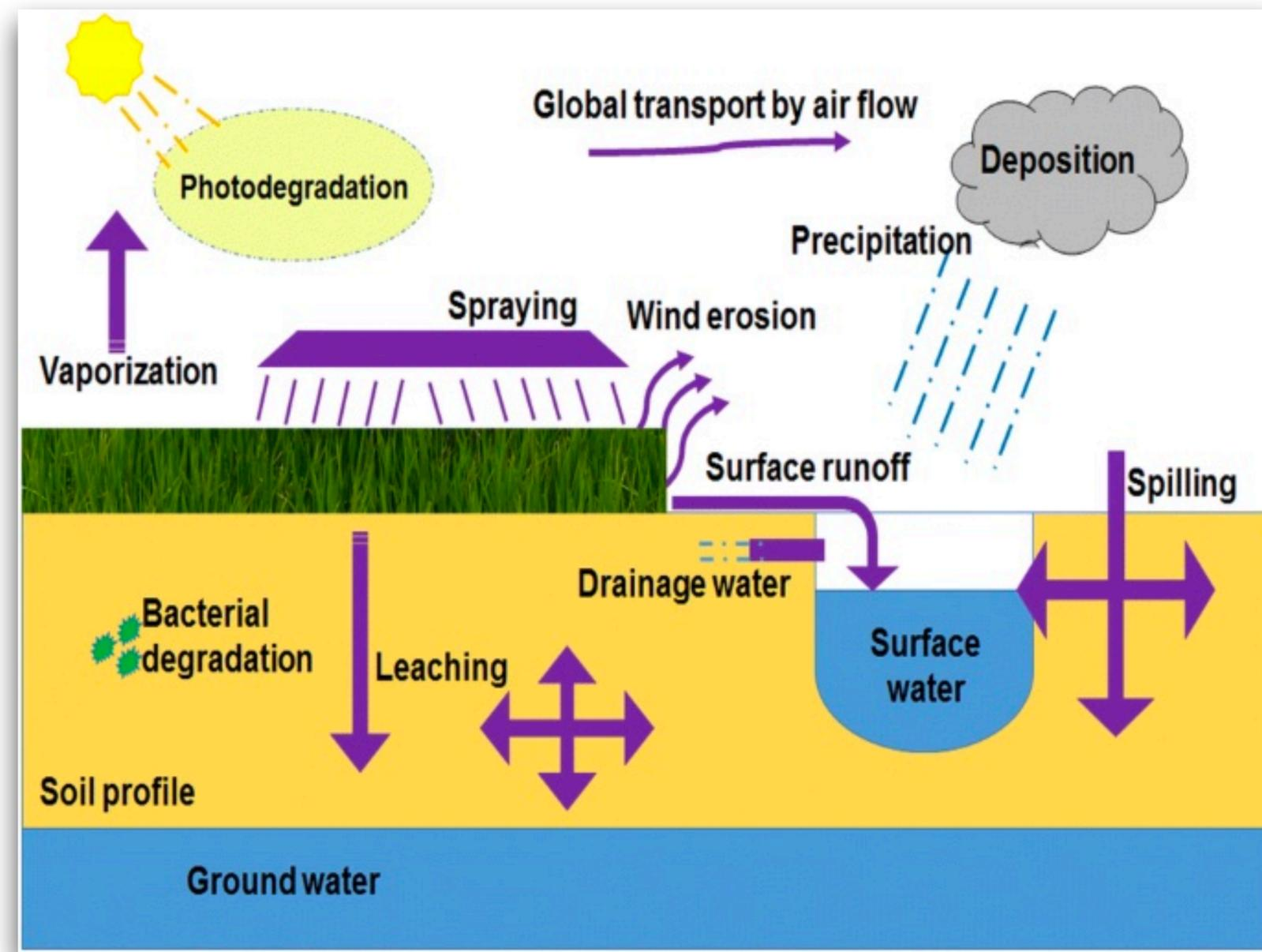
(a) Osmoregulation in a marine fish



(b) Osmoregulation in a freshwater fish



Key
 Water (light blue arrow)
 Salt (dark blue arrow)



PESTICIDES & INDUSTRIAL ORGANIC CHEMICALS



ASIA PACIFIC The New York Times [SUBSCRIBE FOR \\$6.50/WEEK](#)

In the Pacific, Outcry Over Japan's Plan to Release Fukushima Wastewater

The proposal has angered many of Japan's neighbors, particularly those with the most direct experience of unexpected exposure to dangerous levels of radiation.

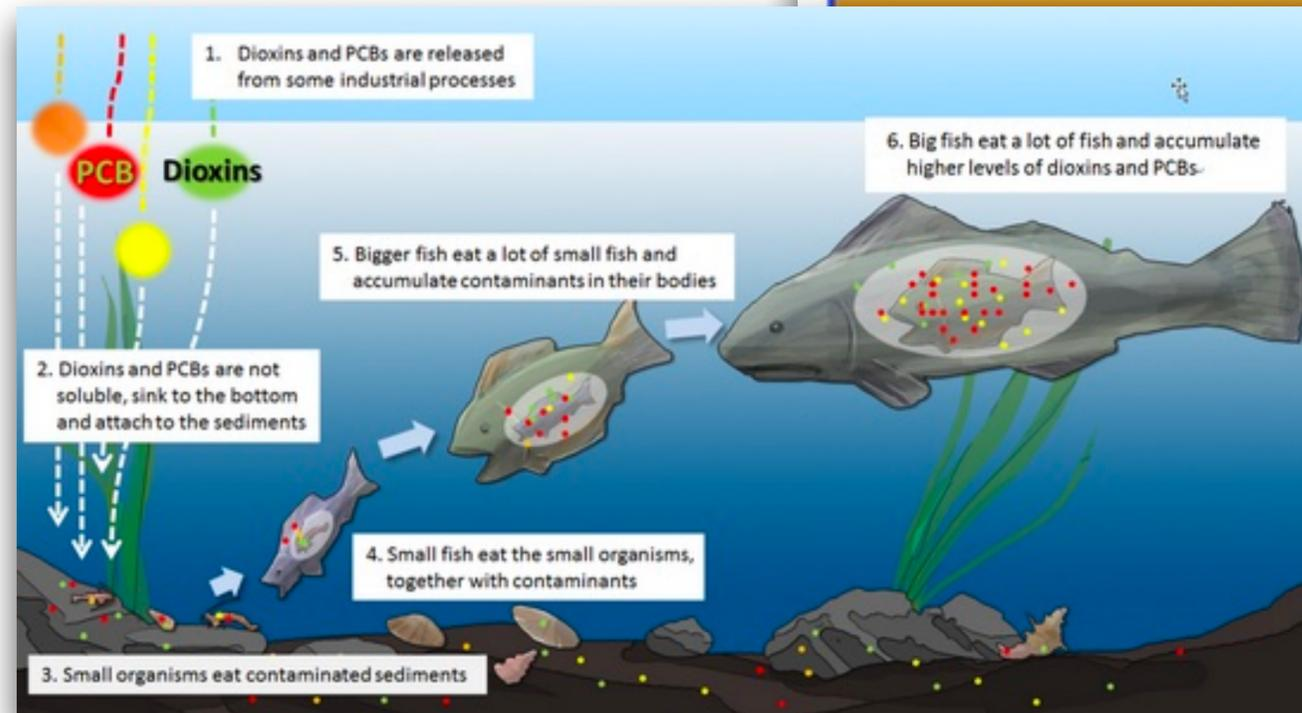
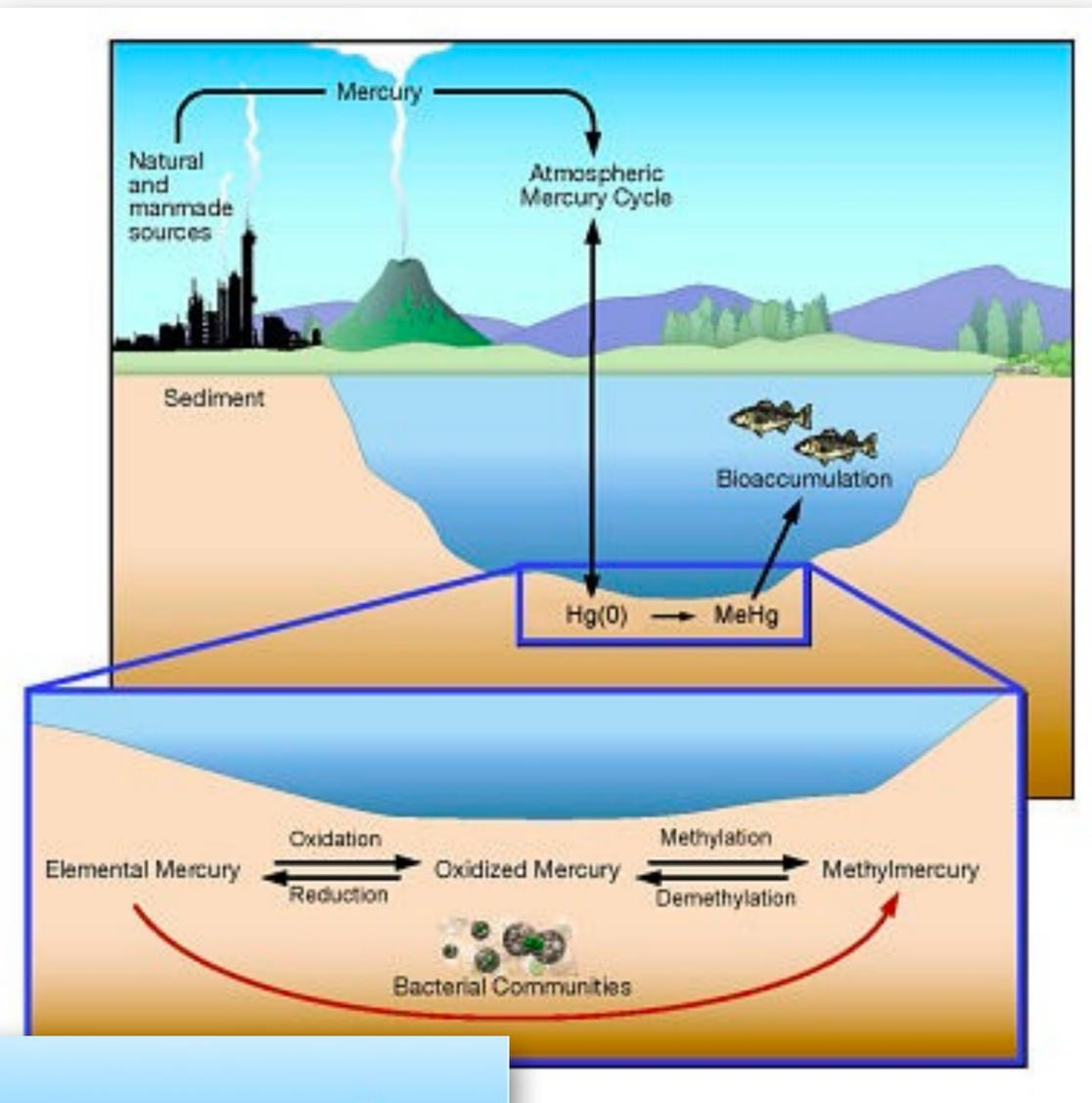

[Give this article](#) [Share](#) [Bookmark](#)



Tanks storing radioactive water at the Fukushima Daiichi nuclear power plant in Japan. The government plans to release the water, treated, but still slightly radioactive, into the Pacific starting in spring 2023. Ko Sasaki for The New York Times

By Pete McKenzie
Dec. 30, 2022

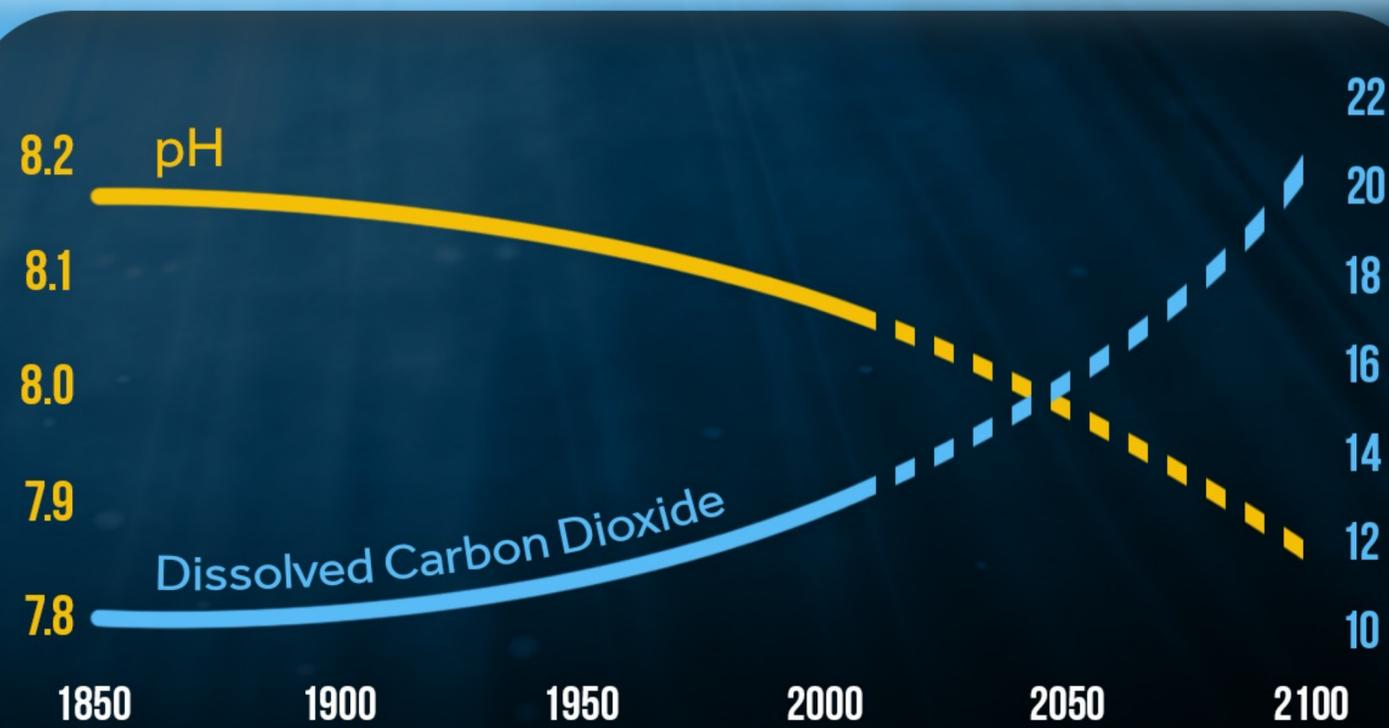
EMERGING CONCERNS



BIOACCUMULATION & BIOMAGNIFICATION

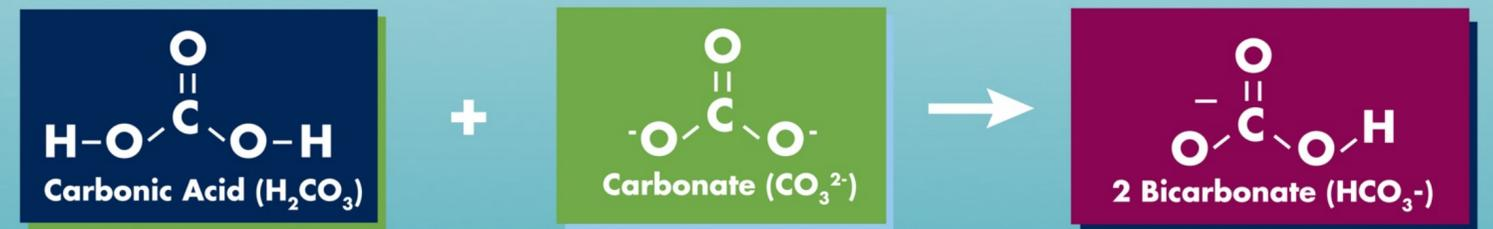
OCEAN ACIDIFICATION

More CO₂ = More Acidic



http://ccim.gs.s3.amazonaws.com/2015OceanAcidification/2015OceanAcidification_CO2Graph.jpg

Carbonic acid "steals" carbonate needed by some marine organisms for their shells.



https://www.epa.gov/sites/production/files/2016-11/ocean_acidification_2.jpg

CLIMATE CHANGE & OCEAN ACIDIFICATION



http://mediad.publicbroadcasting.net/p/northwestnews/files/styles/x_large/public/201405/052914TB_TsunamiDebris.jpg

BIOLOGICAL POLLUTION

Why do we need healthy marine ecosystems? (1)

Coastal habitats account for ~30% of all marine biological productivity

Estuarine systems (salt marshes, seagrasses, mangrove forests) are some of the most productive regions on the planet



Why do we need healthy marine ecosystems? (2)

Some marine ecosystems (coral reefs) provide food and shelter to the greatest amount of marine biological diversity in the world

The ocean plays a key role in the cycles of carbon, nitrogen, phosphorus, and other important chemicals



What services do marine ecosystems provide us with?

- **Ecological**
- Climate moderation
- CO2 absorption
- Nutrient cycling
- Water treatment
- Reduced storm impact (wetlands)
- Habitat
- biodiversity
- **Economic:**
- Food
- Medicine (coral reefs)
- Transportation
- Habitat for humans (coastal)
- Employment
- Oil/gas
- minerals

Ecosystem Services

Declining health of our marine ecosystems (1)

Ocean chemistry has been changing due to human activities - both in coastal waters and in the open ocean

Some of the greatest impacts are on **carbon, nitrogen** and **dissolved oxygen**, which affect biological functioning

Decades of **marine pollution**, along with **destruction of coastal habitats** and **overfishing**, have had devastating impacts on marine biodiversity and habitats



Declining health of our marine ecosystems (2)

The ever-increasing demand for seafood worldwide has depleted many fish populations, along with the economies of some coastal communities

Climate change is altering the oceans in ways that we are just beginning to understand



Declining health of our marine ecosystems (3)

The pollutants of greatest concern are those that are **widespread** and **persistent** in the environment, **accumulate** in organisms, and cause effects at **low concentrations**



Ecosystem services

Ecosystem services are the many and varied benefits that humans freely gain from the natural environment and from *properly-functioning* ecosystems.



**“ WE NEED TO RESPECT THE OCEANS
& TAKE CARE OF THEM AS IF OUR
LIVES DEPENDED ON IT.
BECAUSE THEY DO.”**

- SYLVIA EARLE



#EARTHTOPARIS

No ocean, no life.
No ocean, no us.

Sylvia Earle

Marine Pollution in Thailand

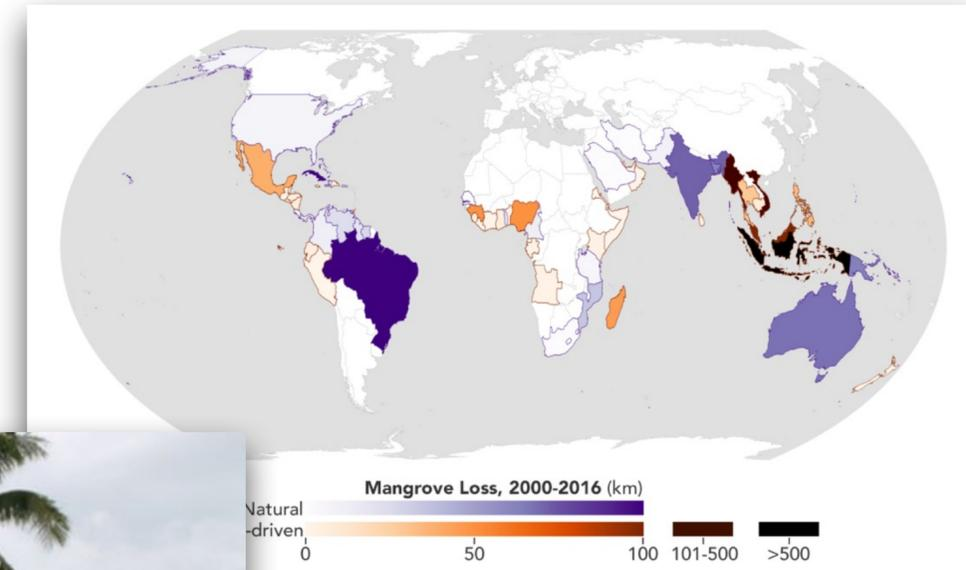
The Gulf of Thailand

- The Gulf of Thailand is one of 21 enclosed coastal seas as identified by the International EMECS Center
- The gulf is located in Southeast Asia, immediately to the west of the South China Sea
- It is bordered by 4 nations: Thailand, Cambodia, Malaysia and Vietnam
- Millions of people derive their livelihoods from the fish and marine resources obtained from the gulf
- Millions more people are directly affected by any changes in the gulf environment

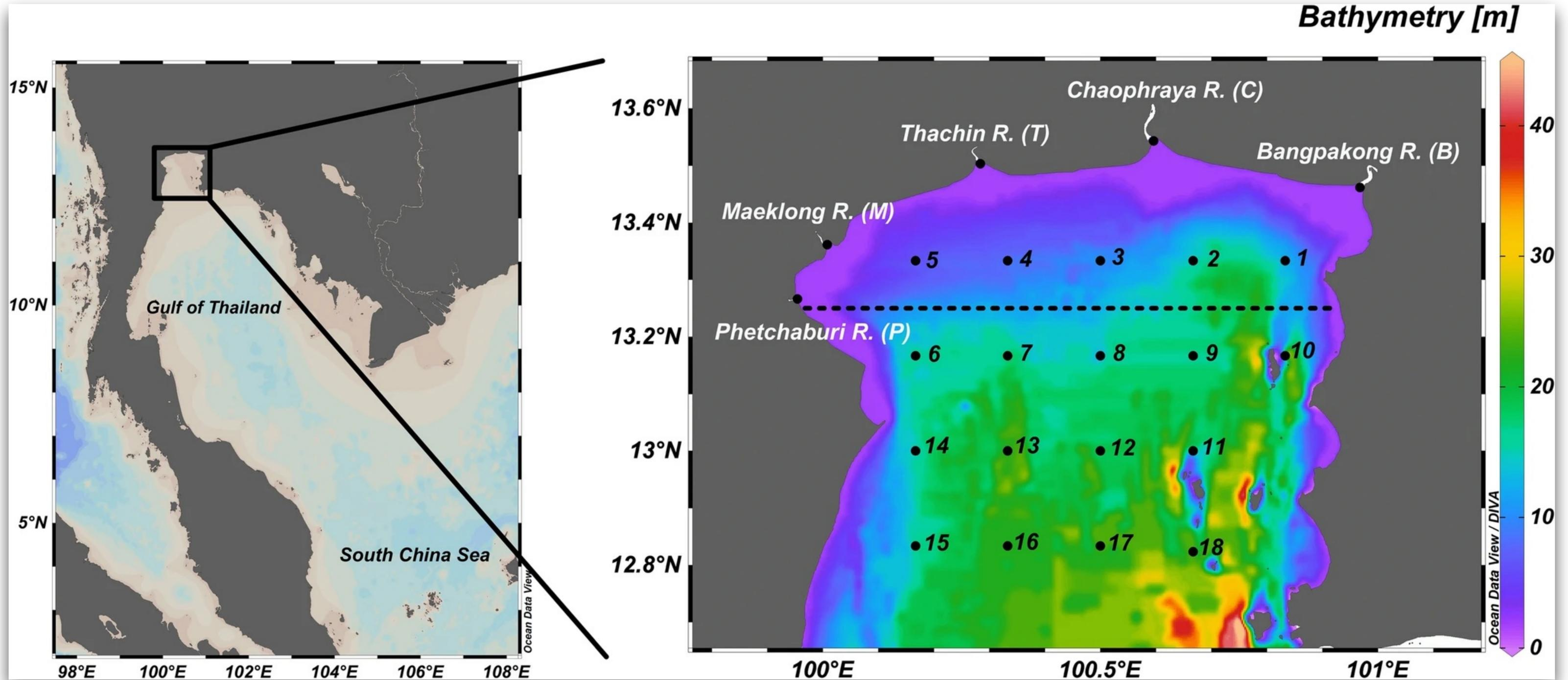


Major Marine Pollution and Environmental Issues in the Gulf of Thailand

1. Eutrophication
2. Mangrove conversion and destruction
3. Persistent Chemicals
4. Coastal Erosion
5. Marine Litter (Debris)


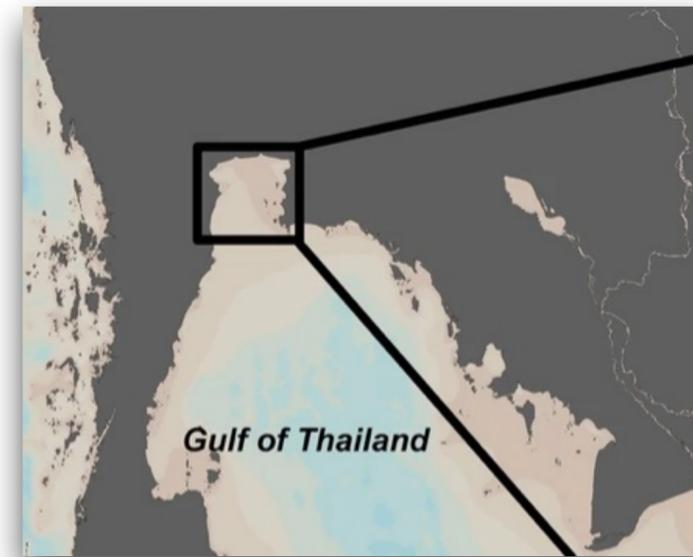


Gulf of Thailand (Inner Gulf)



Eutrophication

- Of all the rivers draining into the Gulf of Thailand, the Chao Phraya is the most polluted, especially in the estuary area, due to urban and industrial expansion
- The major pollutants are degradable organic wastes, the most common effects of which are increased oxygen demand, input of pathogens, increased turbidity, nutrient enrichment (eutrophication)
- Since the upper gulf is semi-enclosed, the wastes from all these rivers to be retained and accumulate
- Decomposition of the organic wastes can rapidly cause algal blooms (red tides)



Plankton infests Rayong beach waters

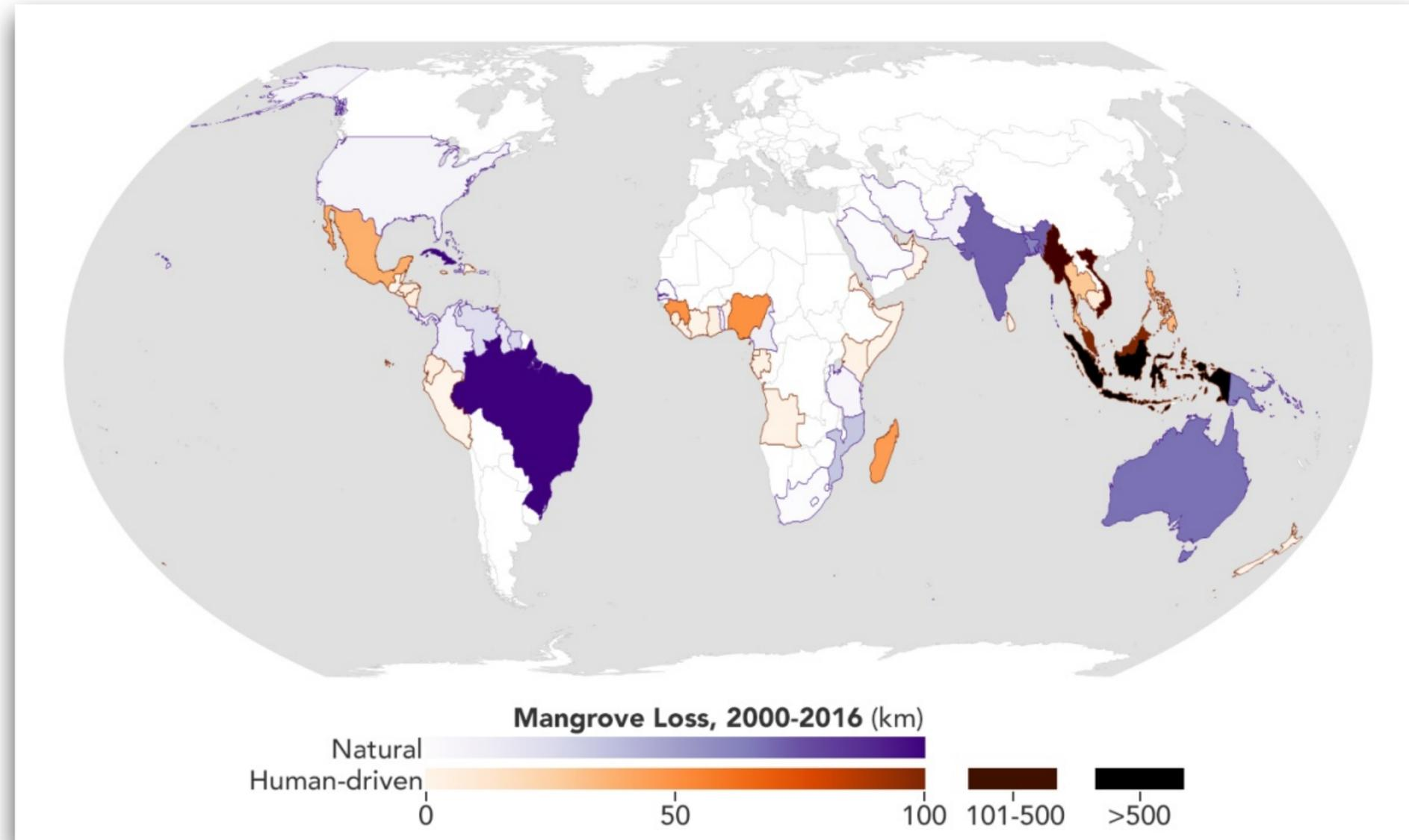
PUBLISHED : 4 OCT 2022 AT 06:00
NEWSPAPER SECTION: NEWS WRITER: APINYA WIPATAYOTIN



Algal bloom is seen along a 3-km stretch of the coast in Rayong, emitting a foul odour. (Photo by Department of Marine and Coastal Resources)

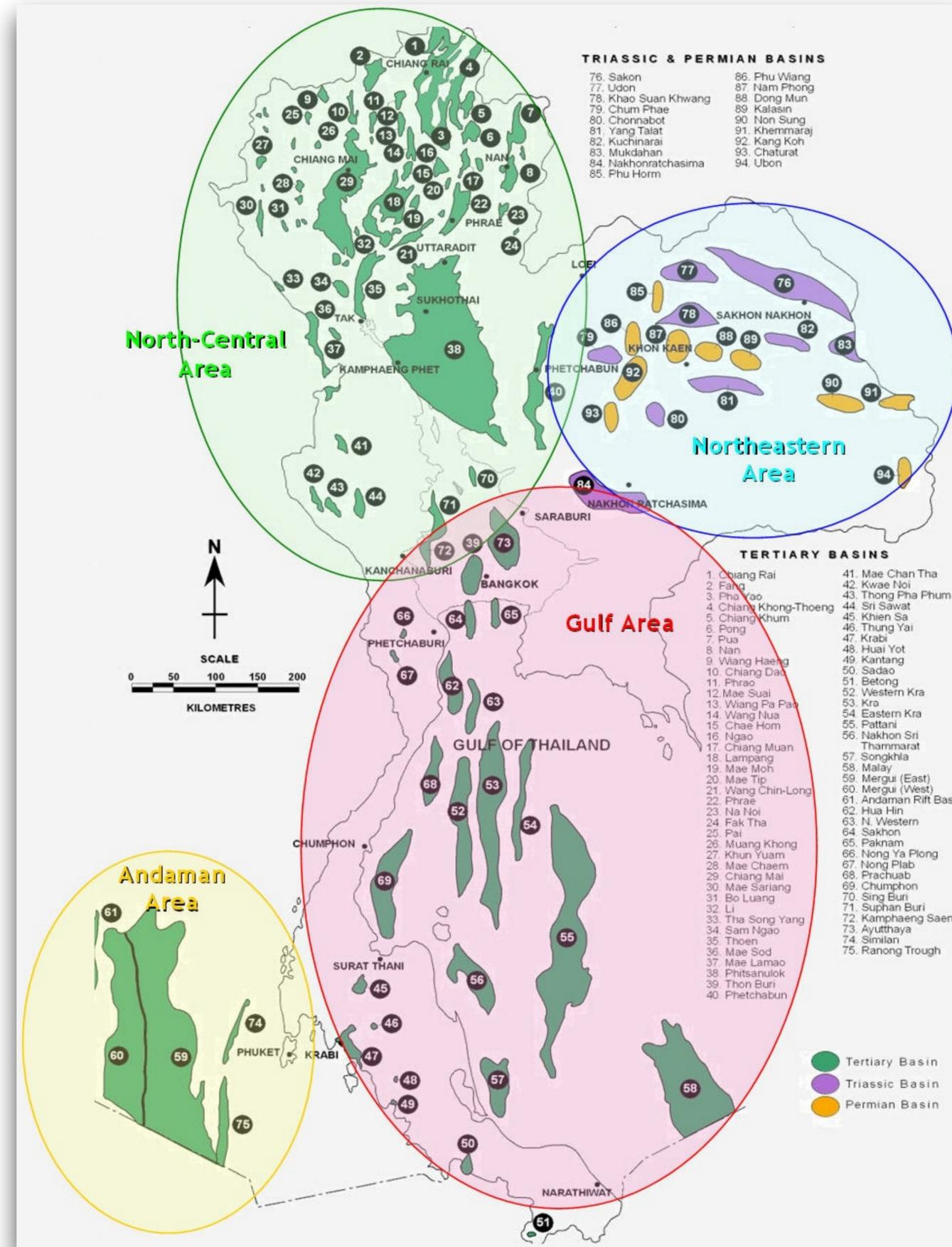
Mangrove conversion and destruction

- Conversion of mangrove habitats to other uses: including rice paddies, coconut plantations, fish and shrimp ponds, salt evaporation ponds, urban sites, land fills and industrial development
- Over-exploitation of mangrove habitats for timber, fuel wood, and charcoal
- Insufficient mangrove recovery management including replanting after clear cutting for wood products



Persistent Chemicals

- Thailand is an oil and natural gas producer. Most of the country's crude oil and condensates are from offshore fields in the Gulf of Thailand.
- Oil spills and other forms of marine pollution regularly occur along oil transportation routes where oil tankers load and offload and where petroleum companies operate, particularly in the Gulf of Thailand.
- Since 1974, there have been at least 240 oil spill incidents in Thai waters.



Coastal Erosion

- Thailand has more than 3,000 km of coastline covering 23 provinces and over 800 km of that coastline are currently suffering from sea erosion
- Some of the erosion is caused by inappropriate activity in coastal areas such as building construction, changing mangrove forests to shrimp farms, industrial development, and activities that can cause soil subsidence like water pumping and soil scooping
- Other natural causes such as waves, strong tides and storms also cause erosion



Marine Litter (Debris)

- Marine debris can have an impact on ecosystems, fisheries, aquaculture, human health, and food safety.
- Incidents of entanglement and ingestion have been widely reported for a variety of marine mammals, reptiles, and birds that lead to chronic injury and death.
- Marine debris is also obviously found in shallow coral reefs through the influence of winds and tidal currents, which cause the extensive damage to reefs.



https://www.thailand.go.th/issue-focus-detail/001_04_027



<https://news.cornell.edu/stories/2018/01/oceanic-plastic-trash-conveys-disease-coral-reefs>

Marine Litter (Debris)

- Thailand has been ranked as the sixth worst contributors of marine debris in the world.
- Many varieties of coastal debris can be found along Thai coastlines, and the coastal debris distribution is related to economic activities in the area.
- Majority of coastal debris found include plastic bottles, caps, lids, food and beverage containers, rubber bands, and cigarette butts.





Microplastic contamination in edible marine fishes from the upper Gulf of Thailand

Sirawich Srisiri^{a,b}, Thanida Haetrakul^{a,b,*}, Stephen G. Dunbar^c, Nantarika Chansue^{a,b}

^a Department of Veterinary Medicine, Faculty of Veterinary Science, Chulalongkorn University, Bangkok 10330, Thailand

^b Veterinary Medical Aquatic Animal Research Center of Excellence, Chulalongkorn University, Bangkok 10330, Thailand

^c Marine Research Group, Loma Linda University, Loma Linda, CA 92350, USA

ARTICLE INFO

Keywords:

Marine plastics debris
Marine contamination
Exposure assessment
Health impacts

ABSTRACT

Seafood consumption is a major source of microplastic exposure for humans. Here, we demonstrated microplastic contamination in marine food fishes from the upper Gulf of Thailand. Microplastics were found in gastrointestinal tracts of 46.9 % of fishes sampled, with a mean concentration of 1.6 ± 0.5 pieces per fish or 0.04 ± 0.01 pieces/g of fish tissue. Demersal fishes had higher contamination rates than pelagic fishes. Fibrous-type and blue-colored materials were the most abundant microplastics, while the most common polymers were polyester and polyethylene. No associations between microplastics and histopathological changes were detected. Estimated daily microplastic exposure for human marine fish consumers was 0.03 to 0.1 pieces per person. Although we expect a low risk of microplastic contamination in fish muscle because of very low calculated transfer rates, we recommend continuing surveillance, including evaluations of contamination in the food chain to ensure future seafood safety in this region.

ABSTRACT

Seafood consumption is a major source of microplastic exposure for humans. Here, we demonstrated microplastic contamination in marine food fishes from the upper Gulf of Thailand. Microplastics were found in gastrointestinal tracts of 46.9 % of fishes sampled, with a mean concentration of 1.6 ± 0.5 pieces per fish or 0.04 ± 0.01 pieces/g of fish tissue. Demersal fishes had higher contamination rates than pelagic fishes. Fibrous-type and blue-colored materials were the most abundant microplastics, while the most common polymers were polyester and polyethylene. No associations between microplastics and histopathological changes were detected. Estimated daily microplastic exposure for human marine fish consumers was 0.03 to 0.1 pieces per person. Although we expect a low risk of microplastic contamination in fish muscle because of very low calculated transfer rates, we recommend continuing surveillance, including evaluations of contamination in the food chain to ensure future seafood safety in this region.

2022). Most virgin microplastics are chemically inert and cause little direct chemical harm to fishes (Jovanović, 2017; Jovanovic et al., 2018), such as causing increased oxidative stresses in shrimp by polyethylene

fish than plastics or contaminants alone. These effects included alteration of liver gene expression and hepatic vacuolation. As a spillover effect, toxicity and accumulation of these contaminants in fish may be

* Corresponding author at: Department of Veterinary Medicine, Faculty of Veterinary Science, Chulalongkorn University, Bangkok 10330, Thailand.

E-mail address: thanida.h@chula.ac.th (T. Haetrakul).

<https://doi.org/10.1016/j.marpolbul.2023.115785>

Received 24 June 2023; Received in revised form 27 September 2023; Accepted 11 November 2023

Available online 1 December 2023

0025-326X/© 2023 Elsevier Ltd. All rights reserved.

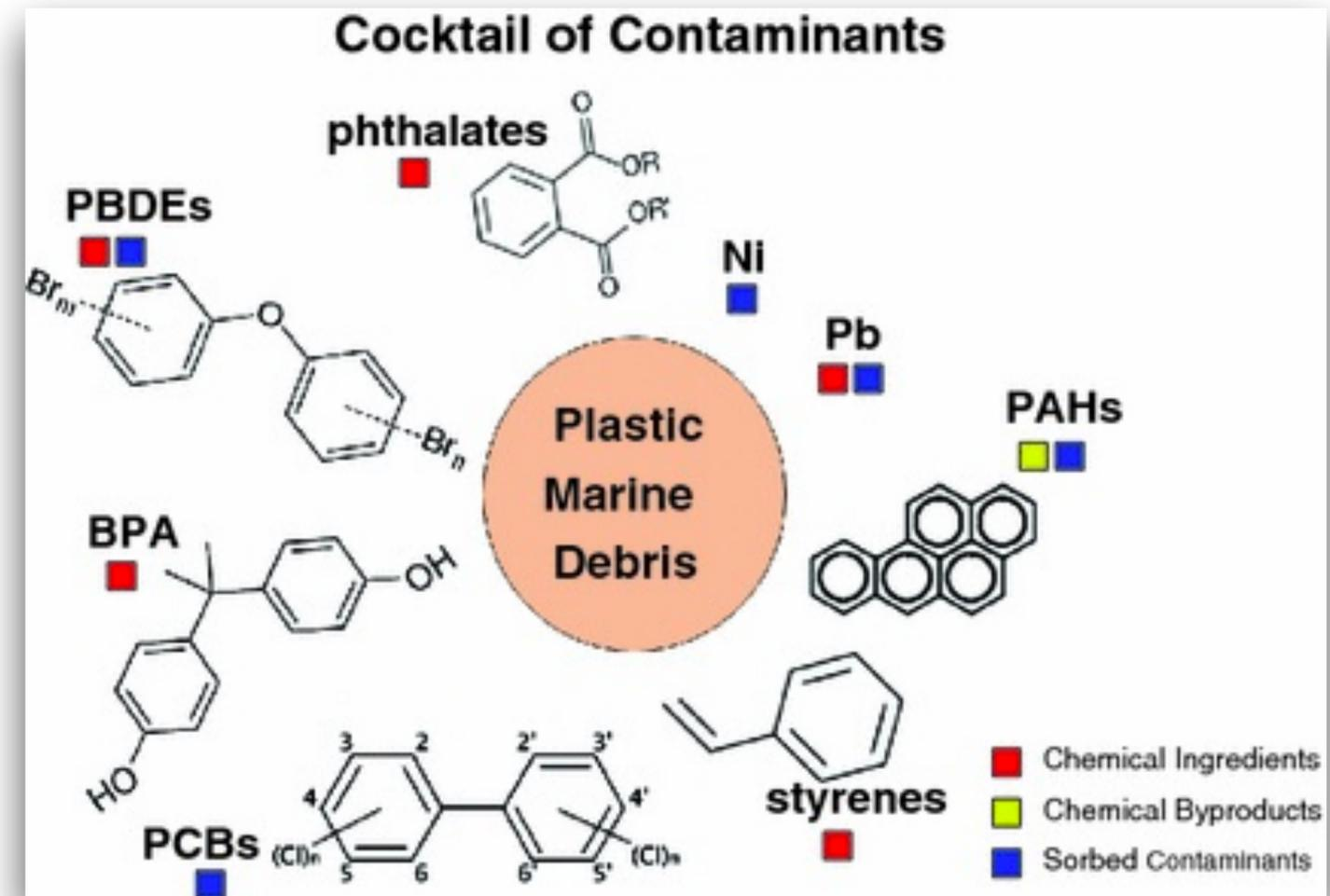
Microplastics

- More than 80% of the world's ocean plastic pollution originates in Asia (Thevenon et al., 2014).
- In Thailand alone, plastic usage has increased by 7–8% annually (Apinanwattanakul, 2018), with individual consumption (on average eight bags per day) generating around 200 billion bags each year (Styllis, 2018).



Dangers of Micro-plastics

- Microplastics can contain / accumulate toxic contaminants (POPs)
- These chemical toxins can be transferred into food webs where they can cause reproductive abnormalities and affect behavioural effects in marine organisms
- All sea turtle species, 45% of all species of marine mammals, and 21% of all species of sea birds have been affected by marine debris
- Survey of North Pacific Gyre microplastic found: 50% contained PCBs, 40% contained pesticides, 80% contained PAHs
- *Persistent Organic Pollutants (POPs), Polychlorinated Biphenyls (PCBs), Polycyclic Aromatic Hydrocarbons (PAHs)*



Cocktail of contaminants associated with marine plastic debris. Contaminants associated with marine debris include chemical ingredients (red squares), byproducts of manufacturing (yellow squares) and those that accumulate from surrounding ocean water in the marine environment (blue squares)

What can be done about this pollution?

1. Eutrophication
2. Mangrove conversion and destruction
3. Persistent Chemicals
4. Coastal Erosion
5. Marine Litter (Debris)

- The great majority of plastic litter, around 80%, come from land-based activities.
- Plastic debris makes its way to the ocean through rivers, drainage systems, storm runoff, industrial processes, beach visitors, ineffective waste management and illegal dumping.
- Underlying reasons are: (i) insufficient incentives to enact political change; (ii) scalar disconnects in waste management; and (iii) inadequate public and private sector ownership over plastic waste reduction.

Can Thailand learn from Japan??

- Japan is also high-producing plastic country, but its successful waste management system has kept plastic discharge into marine environments relatively low. By contrast 80% of Thailand's marine plastic pollution is linked to land-based waste that is inefficiently managed
- There is currently no civic culture to support the sorting and cleaning of plastic waste. The head of the Thai Plastic Club lamented that 'if Thais were taught properly like the Germans and Japanese, they would separate and clean their waste
- Unlike Japan, the Thai government does not have a coordinating national-level waste management agency

